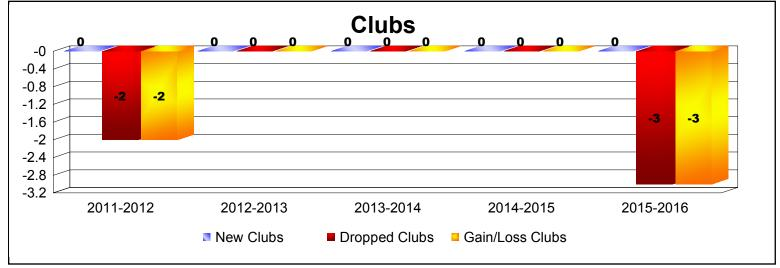
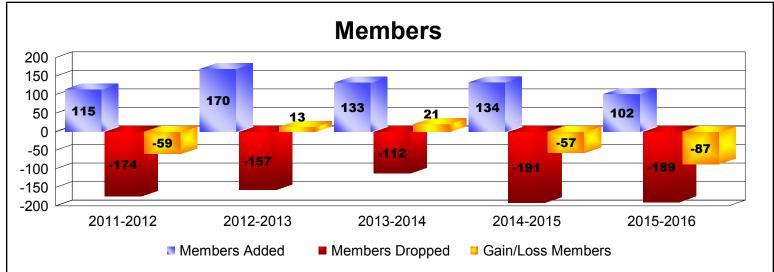
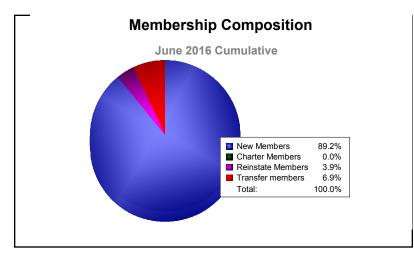
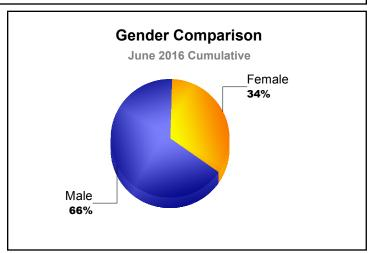
District 44 N As of June 2016 Cumulative

Year	New Clubs	Dropped Clubs	Gain/ Loss Clubs	New Members	Charter Members	Reinstate Members	Transfer Members	Total Member Added	Total Members Dropped	Gain/ Loss Members
2011-2012	0	-2	-2	103	0	10	2	115	-174	-59
2012-2013	0	0	0	161	0	6	3	170	-157	13
2013-2014	0	0	0	124	1	5	3	133	-112	21
2014-2015	0	0	0	123	0	4	7	134	-191	-57
2015-2016	0	-3	-3	91	0	4	7	102	-189	-87
Average	0	-1	-1	120	0	6	4	131	-165	-34









MBR0065 Page 1 of 1 9/15/2016 10:41:50AM